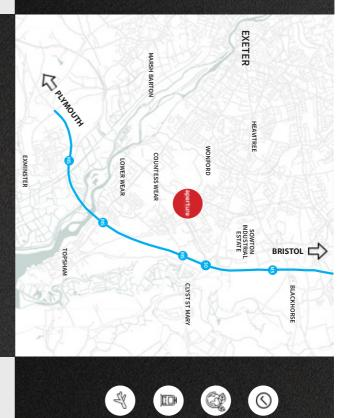


Location

an elevated position just off the A379 on of the M5 motorway and less than 3 miles from Exeter City Centre. Pynes Hill less than 1 mile from Junction 30 the established office campus location of The Aperture at Pynes Hill is situated in



ID

London Paddington.

Frequent direct rail services to

airports at Exeter & Bristol.

Easy access to international

The City has a reputation for an outstanding quality of life.

Regional Capital of the South West.

Other occupiers in the immediate location include:



Brewin Dolphin

St James

Michelmores Solicitors











the entrance to Pynes Hill is a new drive - thru Costa. At the corner of this campus site by





Established dedicated Office Park





Excellent road links to the City Centre.




Expressway (A38) to Plymouth. Birmingham, London and Devon Motorway access to Bristol,






















Aperture East

central to the office space around it. aperture forming a spectacular light well which is 2017 features a spectacular Atrium with a glazed The refurbishment of Aperture East undertaken in





Specification

office space benefiting from the following ground floors of Aperture East & West plus Grade A specification: be refurbished to provide mainly open plan the first floor in Aperture West which is to The available space is located on the



Fully accessed raised floors.



 \bigcirc



VRF comfort heating & cooling.



Manned 24/7 reception & concierge



services



Male & female WCs on all floors.




4


Electric car charging points.


Extensive on site car parking




modern shower facilities. Covered cycle storage and


















Exeter



45-minute catchment area. The Cathedral City has a population of 111,000 with 480,000 within a




Excellent conferencing facilities at Sandy Park, home of Premiership Rugby Club Exeter Chiefs.




Good schools, with degree and foundation courses available at Exeter University and Exeter College.


















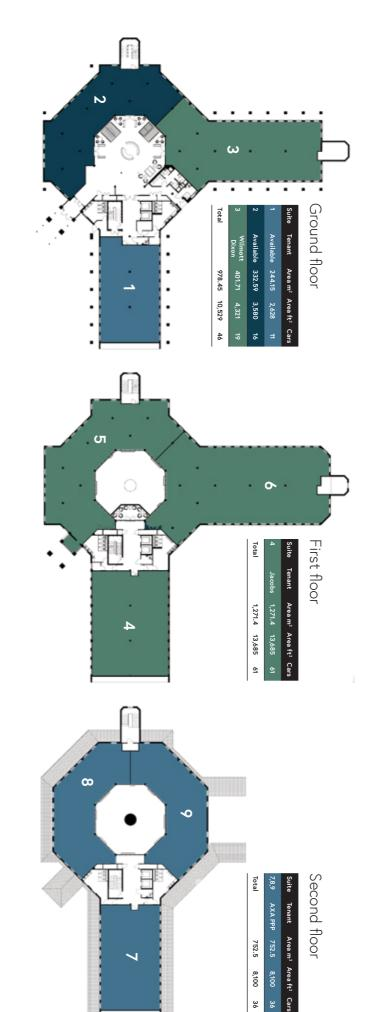






Aperture East - Accommodation

Approximate net internal floor areas





Aperture East = 3,002.35 sq m, 32,314 sq ft



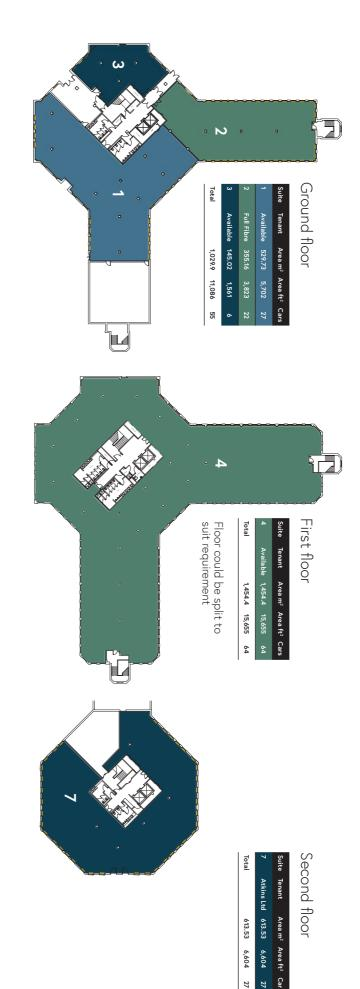
289 total allocated car parking spaces for both Aperture East and West

Total floor area to Aperture East and West = 6,100.18 sq m, 65,659 sq ft

The measurements are net internal areas and have been measured in accordance with the RICS Code of Measuring Practice.

Aperture West - Accommodation

Approximate net internal floor areas



(()


Aperture West = 3097.83 sq m, 33,345 sq ft



289 total allocated car parking spaces for both Aperture East and West

Total floor area to Aperture East and West = 6,100.18 sq m, 65,659 sq ft

The measurements are net internal areas and have been measured in accordance with the RICS Code of Measuring Practice.



lerms

Business Rates:

Details of rateable values are available from the marketing agents. For confirmation of the rates payable you are advised to visit the Valuation Office Agency website - www.voa.gov.uk.

Tenure & Terms:

The accommodation is available to let as a whole, or floor by floor or combination of floors or individual suites on a new FRI lease, terms to be agreed.

Rent:

On application to the marketing agents.

Service Charge:

A building service charge deals with running and maintenance of the common areas, details of which are available from the agent.

YAI:

The property is VAT elected. All figures quoted are exclusive of VAT where applicable.


Legal Costs:

Each party to bear their own legal costs.

Energy Performance Certificate:

Is available on request from the marketing agents

EPC Aperture East (B) Aperture West target EPC is B post refurbishment currently D.



Information & contact



Hugo Tillotson nts Maze

Andrew Pearce
Pearce Property consultants
Pearce Property consultants
e: andrew@pearceproperty.com
t: (0)7971 278 386
w: www.pearceproperty.com

e: hugo@maze.uk.com t: (0)7831 588 873 w: www.maze.uk.com

© 2021 Pearce Property Consultants / Maze. All rights reserved. All information contained herein is from sources deemed reliable; however, no representation or warranty is made to the accuracy thereof.

